## **Functions**

#### Lamp Installation

Disconnect the unit from power. Loosen the thumbscrews on the light stick assembly and move the lampholder brackets away from the silver reflectors. Install the lamp by centering one end within a contact, apply force to that contact compressing the lampholder spring. The opposite lamp end can be centered within its lampholder. Release the lamp, and it should be held firmly in place. Pivot the lamp assemblies into the small reflectors, and tighten the thumbscrews firmly.

Please do not touch the guartz envelope during installation. Double ended lamps should be installed with protective gloves or insulation around the lamp, like a tissue on the lamp perimeter which can be removed after lamp is installed. If you touch the envelope, REMOVE the lamp from the fixture and clean with isopropyl (rubbing) alcohol and a clean, lint free cloth.

The Mini Softlite is UL listed to 2000 watts, using 2-1000 watt lamps maximum. Higher wattage lamps used in the Mini Softlite void manufacturing warranties.

#### Warnings

- **1.** The Mini Softlite is a professional lighting fixture. The fixture housing becomes hot and should not be touched during operations.
- 2. The fixture uses high intensity tungsten halogen lamps which can implode. The primary cause of lamp implosions is fingerprints or other foreign debris on the lamp. Proper fixture care will minimize risk.
- 3. Do not operate continuously for more than 8 hours with 1000-watt lamps. Fixture may overheat.

## Maintenance

#### **Reflector**

Both the main white reflector and the silver auxiliary are cleaned with isopropyl (rubbing) alcohol and a clean, lint free cloth. Strong alkaline or acidic cleaners MUST NOT be used.

#### **General Maintenance**

Periodically check that all screws and wire terminations are secured firmly. Also check that the strain relief is fitted properly inside the wiring compartment, and the cable is not frayed.

If lampholder becomes pitted or looses spring tension, it must be replaced. To replace, remove the appropriate lampholder bracket from the light stick assembly by loosening both thumbscrews. Drill out the rivet, replace the lampholder and reapply rivets or 4-40 screws with lock nuts.

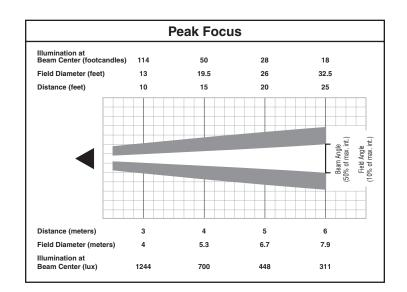
### Color

Lee Color Effect Filters are recommended for all filter applications. These filters are available in over 175 colors, color corrections, and diffusion selections. Lee Filters are available in both 21" x 4" sheets and 25' x 4' rolls.

	Recommended Lamps				
Watts	Part No.	ANSI	Color Temp.	Life (Hrs.)	
1000	176-021	FCM	3200°K	500	
800	◊ 176-027	EME	3200°K	250	
750	176-026	EMD	3200°K	500	
500	176-024	FDN	3050°K	500	
500	176-019	EJD	3200°K	10000	
1000	◊ 7786R/64583		3200°K	200	
800	◊ 13477R/P2-11		3200°K	150	
625	♦ P2-15		3200°K	75	
500	◊ 64702/7785R/K-1		2900°K	2000	
300	◊ 12113R/K-9		2900°K	2000	

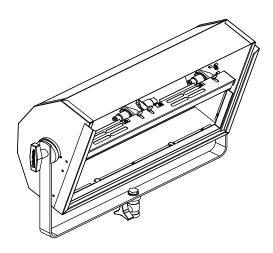
(220 or 240 Volt lamps)

Accesories				
Part No.	Description			
	Difusion/Color frame			
	Compact Stand			
000-A00SC-000	Safety cable, 30" long			
000-A00CC-000	C-clamp			
000-AMSEC-000	Egg Crate			



Photometric Performance With 2-1000 Watt, FCM lamp, Model No. 176-021					
Efficiency	Flood Lumens	Candlepower			
Beam	9,693 (17.3%)	11,200			
Field	22,274 (39.8%)				





# Mini Softlite **USER GUIDE**

Engineered for Safe and Easy Operation.

Leviton Mini Softlite is a versatile, portable soft fill light for photographic and studio applications. These instructions will help you become more familiar with your fixture.

ш

ら

DI-00X-000MS-00A

REPLACEMENT ITEMS				
Ref.	Qty.	Description	Item Number	
1	1	Housing weldment		
2	1	Wire cover		
3	1	Yoke		
4	1	Bar, light stick		
5	2	Reflector		
6	4	Knurled screw, 10-24 x 1/2"		
7	10	Screw, #6 x 1/4", AB point		
8	4	Bellville washer		
9	4	Lampholder		
10	8	Pop rivet, 1/8" x 5/16"		
11	15	Flat washer		
12	2	Bracket		
13	1	Wire cover		
14	1	Cord set		
15	1	Sling cord		
16	4	Pop rivet, 1/8" x 1/8"		
17	1	Screw, pan head, 8-32 x 3/8"		
18	2	Washer, internal tooth, #8		
19	1	"K" lock nut, 8-32		
20	2	Switch On/Off plate		
21	2	Switch		
22	2	Snap bushing		
23	1	Strain relief		
24	1	White wire, 14 AWG		
25	1	Black wire, 14 AWG		
26	1	T-Bolt	N00-HD062-000	
27	1	Thrust disk		
28	1	Pressure disk	N00-SM237-550	
29	3	Pop rivet, 3/16" x 7/16"		
30	1	Standoff disk	N00-HD237-690	
31	3	Pop rivet, 3/16" x 7/16"		
32	1	Flat washer, #1/4		
33	1	Split lock washer, #1/4		
34	1	Bolt, hex head, 1/4-20 x 1"		
35	8	Spade terminal		
36	7	Pop rivet, 1/8" x 5/16"		
37	1	Combo stud	000-A00CS-000	

#### LIMITED TWO YEAR WARRANTY AND EXCLUSIONS

Leviton warrants to the original consumer purchaser and not for the benefit of anyone else that this product at the time of its sale by Leviton is free of defects in materials and workmanship under normal and proper use for two years from the purchase date. Leviton's only obligation is to correct such defects by repair or replacement, at its option, if within such two year period the product is returned prepaid, with proof of purchase date, and a description of the problem to Leviton Manufacturing Co., Inc., Att: Service Department, 20497 SW Teton Ave., Tualatin, Oregon 97062. All products returned to Leviton-NSI must have factory authorization for return prior to shipping. The purchaser is responsible for completing and mailing to Leviton, within 15 days of purchase, the warranty registration card enclosed with each product. This warranty excludes and there is disclaimed liability for labor for removal of this product or reinstallation. This warranty is void if this product is installed improperly or in an improper environment, overloaded, misused, opened, abused, or altered in any manner, or is not used under normal operating exactly according or an improper or is not used under normal operating conditions or not in accordance with any labels or instructions. There are no other or implied warranties of any kind, including merchantability and fitness for a particular purpose, but if any implied warranty is required by the applicable jurisdiction, the duration of any such implied warranty, including merchantability and fitness for a particular purpose, is limited to two years. Leviton is not liable for incidental, indirect, special, or consequential damages, including without limitation, damage to, or loss of use of, any equipment, lost sales or profits or delay or failure to perform this warranty obligation. The remedies provided herein are the exclusive remedies under this warranty, whether based on contract, tort or otherwise.

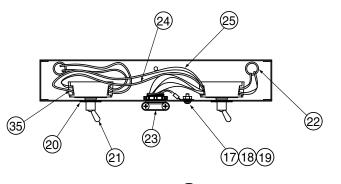
Leviton NSI Division Headquarters 20497 SW Teton Avenue, Tualatin, OR 97062

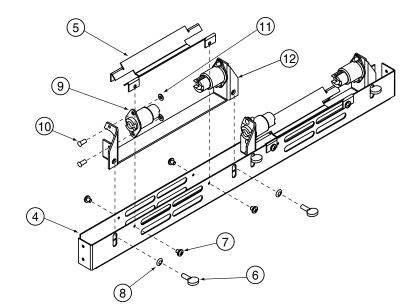
Customer Service Telephone: 800.736.6682 Customer Service Fax: 503.404.5594 Technical Services: 800.959.6004

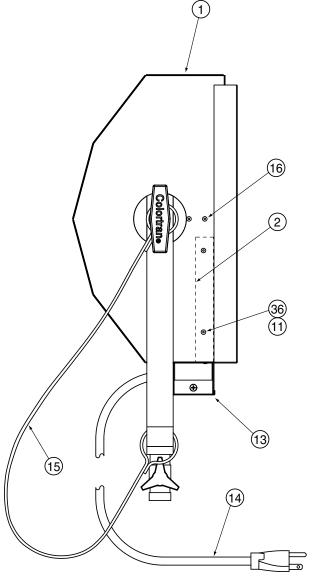
Leviton Manufacturing Company, Incorporated. 59-25 Little Neck Parkway, Little Neck, NY 11362-2591.

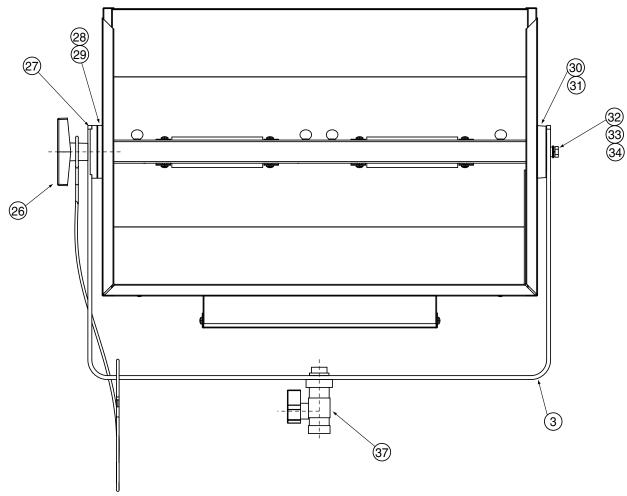
Visit Leviton's websites at http://www.nsicorp.com & http://www.leviton.com

Copyright<sup>®</sup> 2003. Leviton Manufacturing Company, Inc. All Rights Reserved Specifications and pricing subject to change at any time.









**WEB VERSION**