

Dimensions® Partition Sensor



Receiver (Black)

Mounting Nuts

BASIC OPERATION

The Leviton Dimensions® Partition Sensor provides input status of moveable partition walls in areas like conference rooms and ballrooms. The partition sensor communicates with any Leviton Dimensions Control Station (KCLCM) to allow for a variety of different scenes and occupancy configurations when a room partition is present. The partition sensor offers flexible, independent control for partitioned sensors.

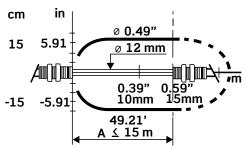
FEATURES

- 49' (15m) cable
- IP67 rated
- Low voltage operation 12-24 VDC

APPLICATIONS

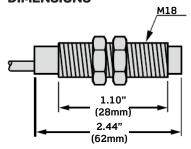
- Conference rooms
- Ballrooms
- Hospitality environments

THRU-BEAM TYPE

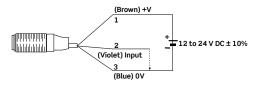


A= Sensing Range

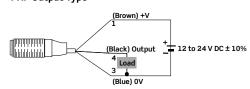
DIMENSIONS



WIRING DIAGRAMS



Receiver of Thru-Beam/Reflective Type **PNP Output Type**



(Brown) +V Load (Black) Output _____ 12 to 24 V DC ± 10% (Blue) 0V

Connector Pin Position



2 : Input (Only emitter of thru-beam type)

4 : Output (Only receiver of thru-beam type and reflective type)

Leviton Manufacturing Co., Inc. Lighting & Controls

PRODUCT DATA



SPECIFICATIONS

ELECTRICAL	
Voltage Inputs	+12-24VDC
Current	35mA or less
Emitting Element	890 nm infrared LED
ENVIRONMENTAL	
Operating Temperature	-13 to 131°F (-25 to 55°C)
Storage Temperature	-22 to 158°F (-40 to 70°C)
Relative Humidity	50%
OTHER	
Operation Indicator	Yellow LED (output on indicator)
Power Indicator	Green LED (power on indicator in emitter)
Protection	IP67

ORDERING INFORMATION

CAT NO.	DESCRIPTION
A2128-000	Dimensions Partition Sensor, includes both transmitter, receiver, and 90 degree mounting nuts

Leviton Manufacturing Co., Inc. Global Headquarters

201 North Service Road, Melville, NY 11747-3138 **tel** 800-323-8920 **fax** 800-832-9538 **tech line** (8:30AM-7:00PM ET Mon-Fri) 800-824-3005

Leviton Manufacturing Co., Inc. Lighting & Controls

20497 SW Teton Avenue, Tualatin, OR 97062 **tel** 800-736-6682 **fax** 503-404-5594 **tech line** (6:00AM-4:00PM PT Mon-Fri) 800-959-6004