







# **Applications Cookbook**California Title 24 2021

Version 7.0

FOR REFERENCE ONLY

#### **TITLE 24 COOKBOOK NOTES**

- Refer to manufacturer's data sheets and installation instructions prior to installation
- 2. Line feed 120/230/277 VAC, 60 Hz
- 3. Ground not shown, ground devices per applicable national and local codes are best practices
- 4. For emergency power situations, illustrations assume transfer switch by others upstream of shown devices
- 5. Line voltage load not to exceed contact rating per device specifications
- 6. Power packs receiving separate feeds for switched loads and self power must have both feeds on the same phase
- 7. All low voltage devices consume current. Device power budget is estimated for these details—additional power sources may be required. See product literature for power specifications.
- 8. Maximum run length for analog wiring is 1000' @ #18 AWC
- 9. Sensors wired in parallel will cause line voltage relay closure when occupancy is detected by any unit
- Devices in series requiring contact closure from a single device (clock input, demand response, emergency, etc.) must follow these wiring conventions:
  - First device in sequence provides the +V to the triggering relay
  - Signal from closure attached to all devices in sequence input
  - Com from first device in sequence attached to com on all devices in sequence
- 11. Applications requiring multiple power packs/power supplies at the same VDC:
  - -+V must never be tied together between power packs/power supplies
  - Com/DCC must be tied together to all power packs/power supplies and all powered devices
- 12. Ultrasonic ceiling mount sensors should be located a minimum of six (6) feet from HVAC supply/return vents
- 13. Ceiling sensors mounted over doorways should be placed one (1) foot inside the threshold
- 14. Trough-mounted and pendant-mounted indirect lighting sources affect the operation of locally mounted sensors. Contractor is responsible for adjusting sensor locations to allow for proper operation
- 15. Contractor is responsible for proper sensitivity and time delay settings for non-adaptive products, following the manufacturer's recommended placement, and field verification of circuits with respect to power pack placement

- 16. Contractor is responsible for coordinating the operational options of sensors and power packs with the specific work requirements
  - Work relevant energy code requirements affect circuits to be controlled and their control characteristics
  - One controlled relay is required for reach controlled circuit
  - Refer to power pack data sheet for power output and installation guide for maximum number of sensors connected to a control device
  - Multiple control circuits may be controlled by a sensor/multiple sensors. Refer to the product installation manuals for interconnection details
- 17. Up to 100 Mark VII style ballasts may be controlled per daylighting zone by IRC
- 18. All relays shown in de-energized state
- 19. Individually cap off unused leads
- 20. One-line parenthesis use:
  - (X) Function
  - [#] Terminal
- 21. N-Way Switching
  - Wireless N-Way Switching/Dimming
  - One device is connected for all control, remaining are connected for device power only. Switching and dimming control are coordinated wirelessly between participating devices.
  - High Voltage 3-Way Switching
  - Per industry standards: (2) high voltage travellers plus (1) high voltage line/load per switch. Switch equal to Leviton 1223-W (Toggle) or 5623-2 (Decora) unless otherwise noted
  - Low Voltage Analog Maintained 3-Way Switching
  - (2) #18 AWG source plus (1) #18 AWG signal per switch. Switch equal to Leviton 1223-W (Toggle) or 5623-2 (Decora) unless otherwise noted
  - Low Voltage Analog Momentary N-Way Switching
  - (1) #18 AWG Source plus (1) #18 AWG signal per switch. Quantity
    of low voltage momentary switches as required. Terminated in
    parallel.
  - Digital Stations
  - Digital stations are software programmable and should be wired according to their digital communications
- 22. Plug Load Control Commercial receptacle P/Ns:
  - Standard Duplex
  - Split control (1 outlet) CR015-1PX, CR020-1PX
  - Full control (2 outlets) CR015-2PX, CR020-2PX
  - Decora
  - Split control (1 outlet) 16252-1PX,16352-1PX
  - Full control (2 outlets) 16252-2PX, 16352-2PX
- 23. Control Receptacle:
  - Quantity per applicable codes
  - Termination shown split receptacle. Termination per applicable codes
  - Receptacle markings per applicable energy codes



#### ABBREVIATIONS:

LC LumaCAN
LV Low voltage

HV High voltage switch (maintained)

LVM Low voltage switch (momentary)

LVM Low voltage switch (momentary)
Equal to Leviton 1081 (toggle) OR Leviton

56081 (Decora)

LVT Low voltage switch (maintained) Equal to Leviton 12021-2 (toggle) or

Leviton 56021-2 (Decora)
IRC low voltage switch

LV2 IRC low voltage switch
UON Unless otherwise noted

BLK Black

WHT White

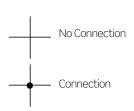
BLU Blue

YEL Yellow ORG Orange

VIO Violet

BRN Brown

SYMBOLS:





Devices wired in parallel

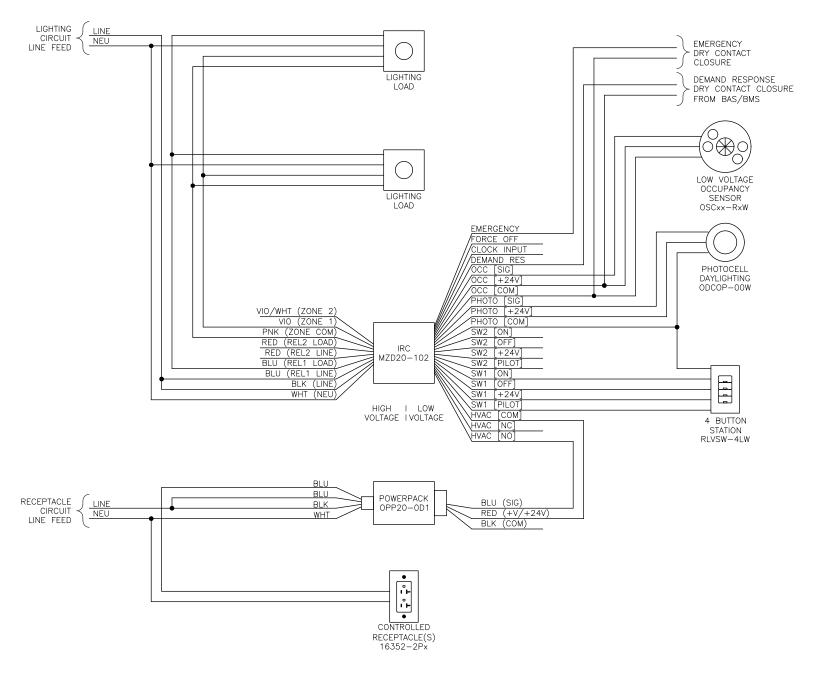
#### **TABLE OF CONTENTS**



PAGE	DESCRIPTION
4	Small Office, IRC, Single Zone
5	Small Office, IRC, Dual Zone
6	Small Office, Smart Room Controller (SRC), Single Zone
7	Small Office, Smart Room Controller (SRC), Dual Zone
8	Small Office, GreenMAX DRC Wireless with Intellect-Enabled Fixture and Wireless Devices, Single Zone
9	Small Office, GreenMAX DRC Wireless with Intellect-Enabled Fixtures and Wireless Devices, Dual Zone
10	Open Office, Power Packs
11	Open Office, IRC
12	Open Office, GreenMAX DRC Wireless with Intellect-Enabled Fixtures and Wireless Devices
13	Open Office, GreenMAX and DRC
14	Open Office, GreenMAX
15	Conference Room - GreenMAX
16	Conference Room - GreenMAX DRC Wireless with Intellect-Enabled Fixtures and Wireless Devices
17	Classroom, IRC
18	Classroom, Smart Room Controller (SRC)
19	Classroom, GreenMAX DRC Wireless with Intellect-Enabled Fixture and Wireless Devices
20	Classroom, GreenMAX
21	Stairwell, IRC
22	Common Area, IRC
23	Common Area, Smart Room Controller (SRC)
25	Common Area, GreenMAX DRC Wireless with Intellect-Enabled Fixture and Wireless Devices
26	Common Area, 0-10V Photcell
27	Common Area, GreenMAX
28	Parking Garage, IRC
29	Parki ng Garage, Smart IP66 Integrated Fixture Mount Sensors
30	Parking Garage, GreenMAX
31	Site Lighting, GreenMAX
32	Site Lighting, Smart IP66 Integrated Fixture Mount Sensors
33	Warehouse, GreenMAX
34	Warehouse, IRC
35	Retail Space, IRC
36	Retail Space, GreenMAX

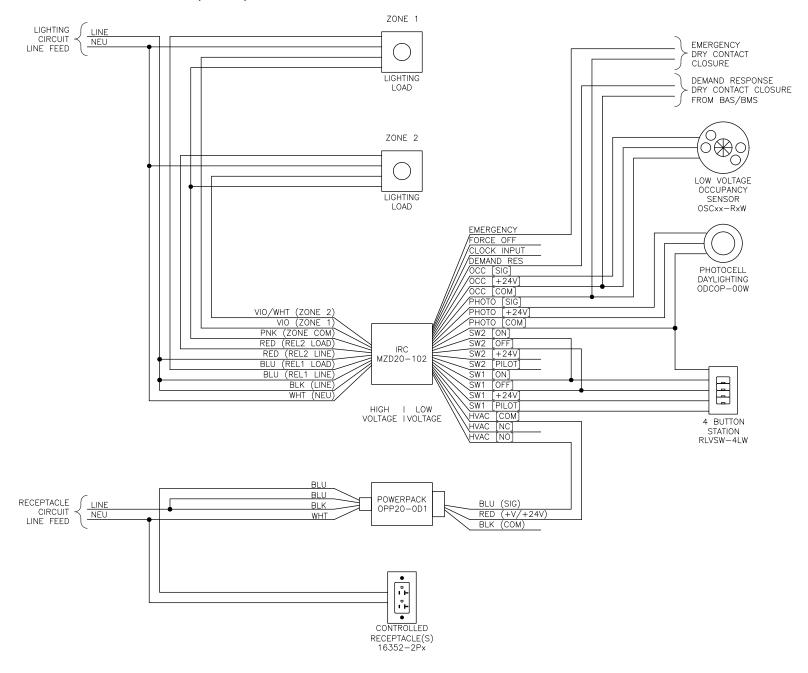
## **TITLE 24 SMALL OFFICE, IRC, SINGLE ZONE**





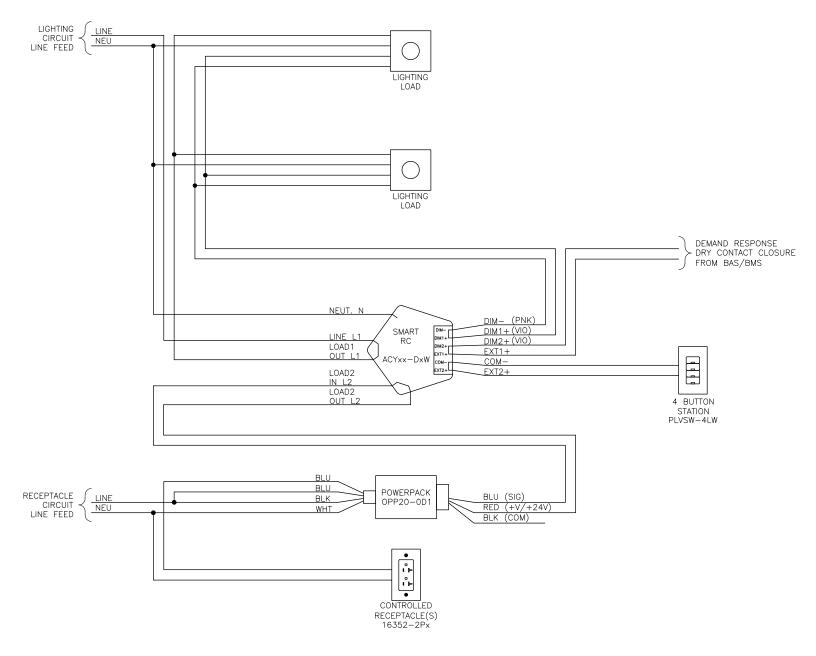
## **TITLE 24 SMALL OFFICE, IRC, DUAL ZONE**





## TITLE 24 SMALL OFFICE, SMART ROOM CONTROLLER (SRC), SINGLE ZONE



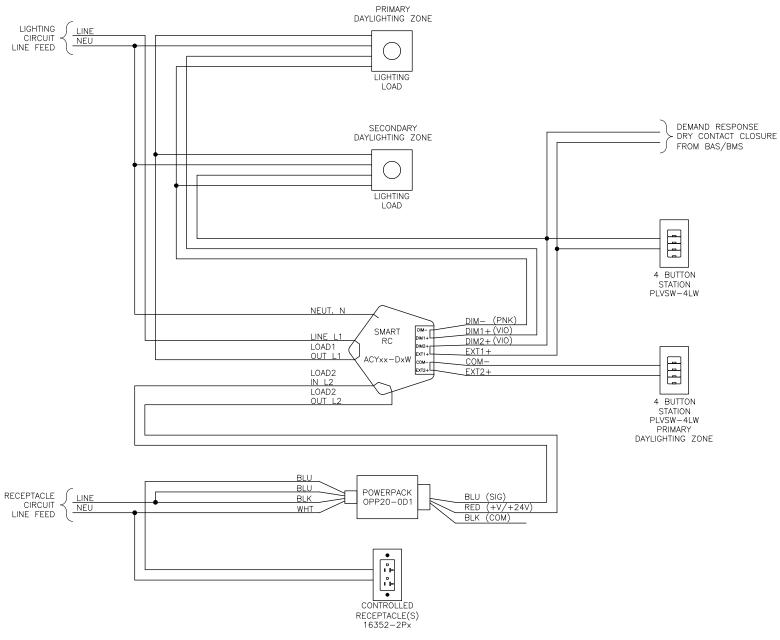


NOTES:

1. 0-10V PINK WIRE MAY BE GRAY.

## TITLE 24 SMALL OFFICE, SMART ROOM CONTROLLER (SRC), DUAL ZONE



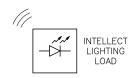


NOTES:

1. 0-10V PINK WIRE MAY BE GRAY.

## TITLE 24 SMALL OFFICE, GREENMAX DRC WIRELESS WITH INTELLECT-ENABLED FIXTURES AND WIRELESS DEVICES, SINGLE ZONE









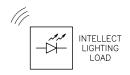


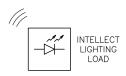
#### NOTES:

 ALL DEVICES REQUIRE CONSTANT INPUT POWER. REFER TO PRODUCT LITERATURE (DATA SHEETS, INSTALLATION MANUALS, ETC) FOR MORE INFORMATION.

## TITLE 24 SMALL OFFICE, GREENMAX DRC WIRELESS WITH INTELLECT-ENABLED FIXTURES AND WIRELESS DEVICES, DUAL ZONE









GREENMAX DRC WIRELESS KEYPAD ROOM CONTROLLER DRKDN-U4W



ZIGBEE CONTROLLED RECEPTACLE ZSTLR-1HW



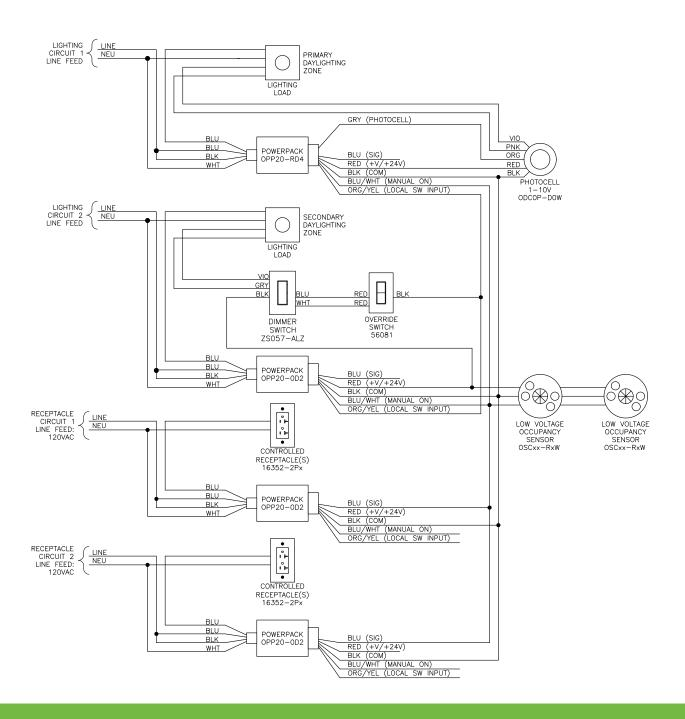
WIRELESS 20A SWITCHING POWER PACK LU20S-DNW

#### NOTES:

 ALL DEVICES REQUIRE CONSTANT INPUT POWER. REFER TO PRODUCT LITERATURE (DATA SHEETS, INSTALLATION MANUALS, ETC) FOR MORE INFORMATION.

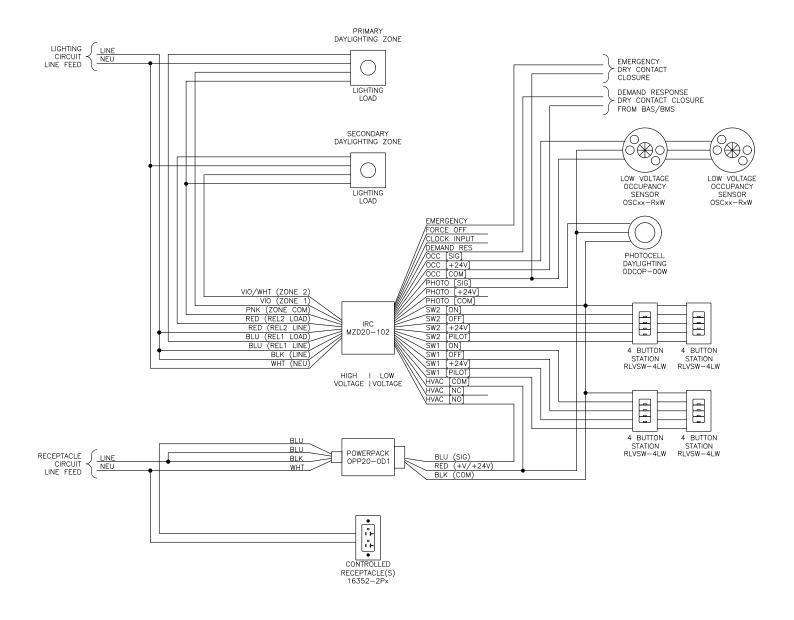
#### **TITLE 24 OPEN OFFICE, POWER PACKS**





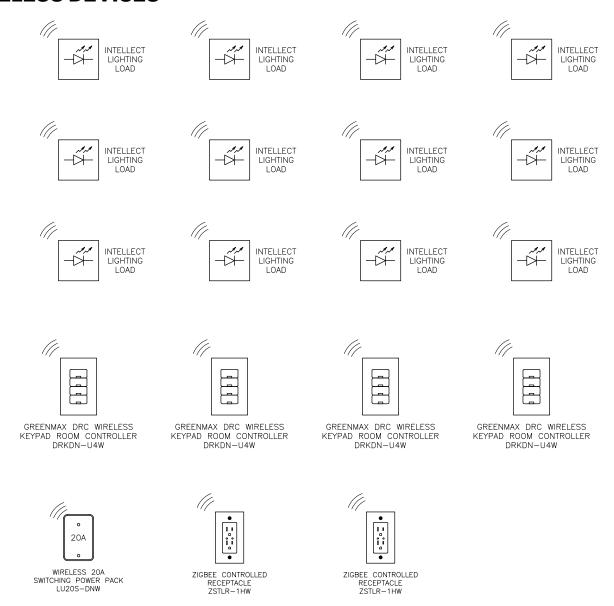
#### **TITLE 24 OPEN OFFICE, IRC**





## TITLE 24 OPEN OFFICE, GREENMAX DRC WIRELESS WITH INTELLECT-ENABLED FIXTURES AND WIRELESS DEVICES



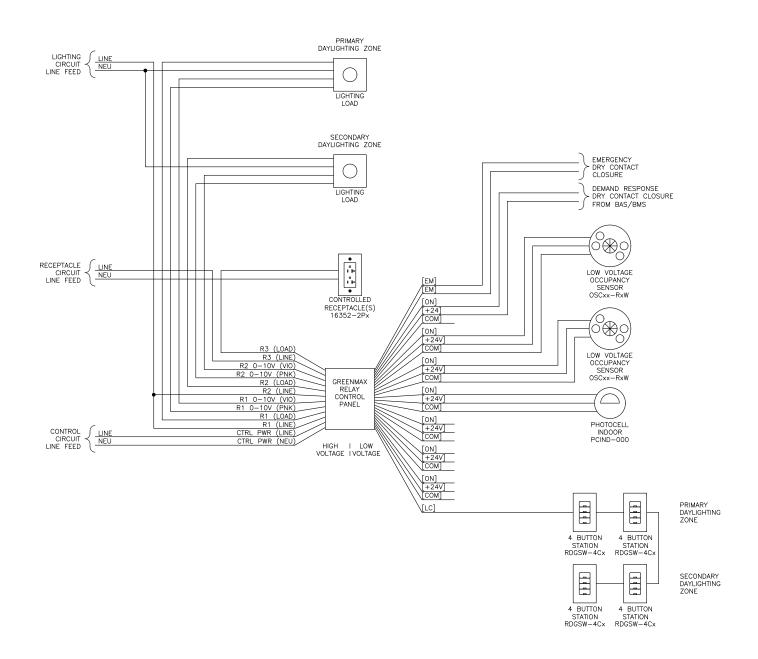


#### NOTES:

 ALL DEVICES REQUIRE CONSTANT INPUT POWER. REFER TO PRODUCT LITERATURE (DATA SHEETS, INSTALLATION MANUALS, ETC) FOR MORE INFORMATION.

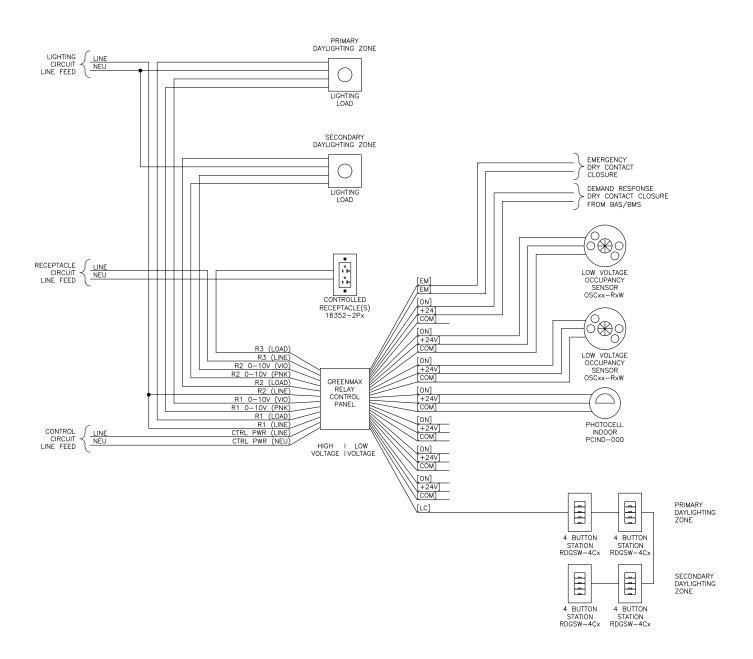
## **TITLE 24 OPEN OFFICE, GREENMAX AND DRC**





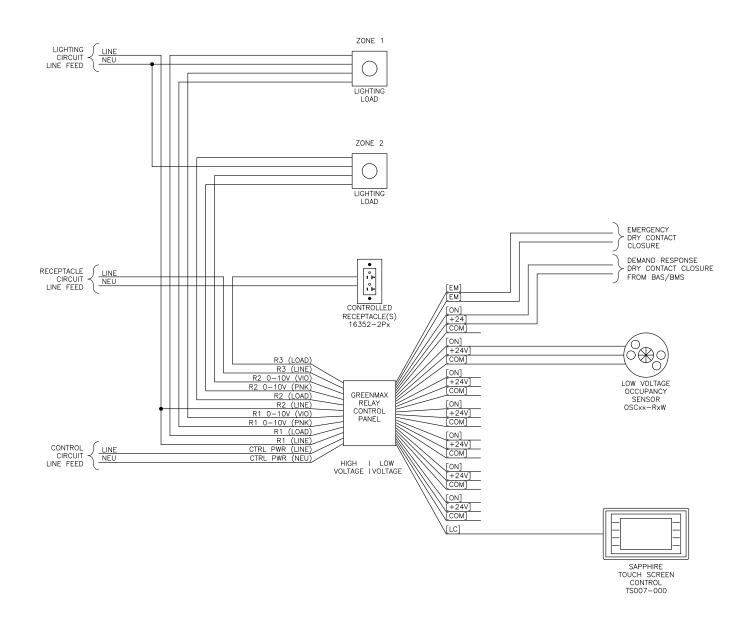
## **TITLE 24 OPEN OFFICE, GREENMAX**





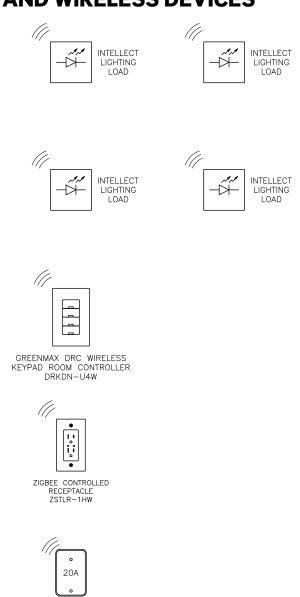
## **TITLE 24 CONFERENCE ROOM, GREENMAX**





## TITLE 24 CONFERENCE ROOM, GREENMAX DRC WIRELESS WITH INTELLECT-ENABLED FIXTURES AND WIRELESS DEVICES





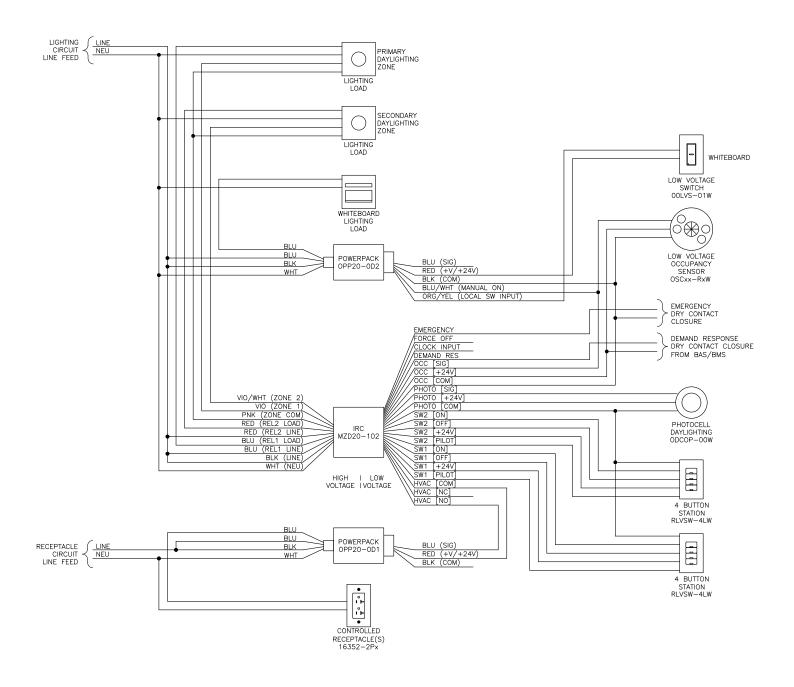
WIRELESS 20A SWITCHING POWER PACK LU20S-DNW

#### NOTES

 ALL DEVICES REQUIRE CONSTANT INPUT POWER. REFER TO PRODUCT LITERATURE (DATA SHEETS, INSTALLATION MANUALS, ETC) FOR MORE INFORMATION.

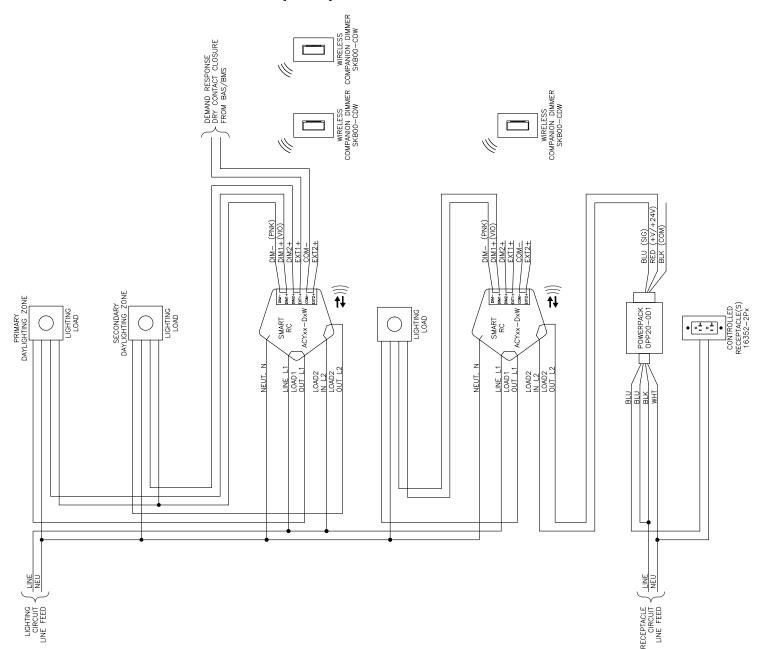
#### **TITLE 24 CLASSROOM, IRC**





## **LEVITON**®

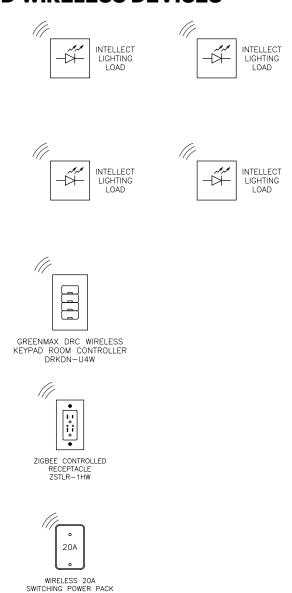
## TITLE 24 CLASSROOM WITH DEMAND RESPONSE, SMART ROOM CONTROLLER (SRC)



NOTES: 1. 0-10V PINK WIRE MAY BE GRAY.

## TITLE 24 CLASSROOM, GREENMAX DRC WIRELESS WITH INTELLECT-ENABLED FIXTURES AND WIRELESS DEVICES





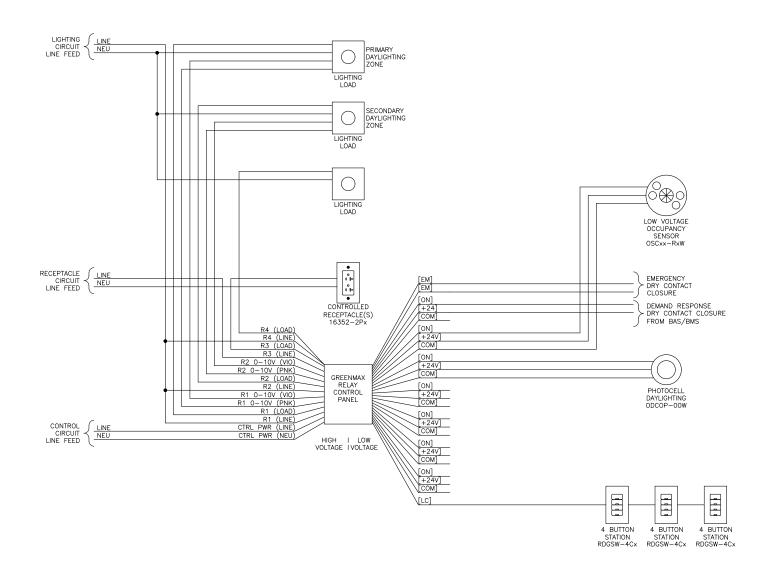
LU20S-DNW

#### NOTES:

 ALL DEVICES REQUIRE CONSTANT INPUT POWER. REFER TO PRODUCT LITERATURE (DATA SHEETS, INSTALLATION MANUALS, ETC) FOR MORE INFORMATION.

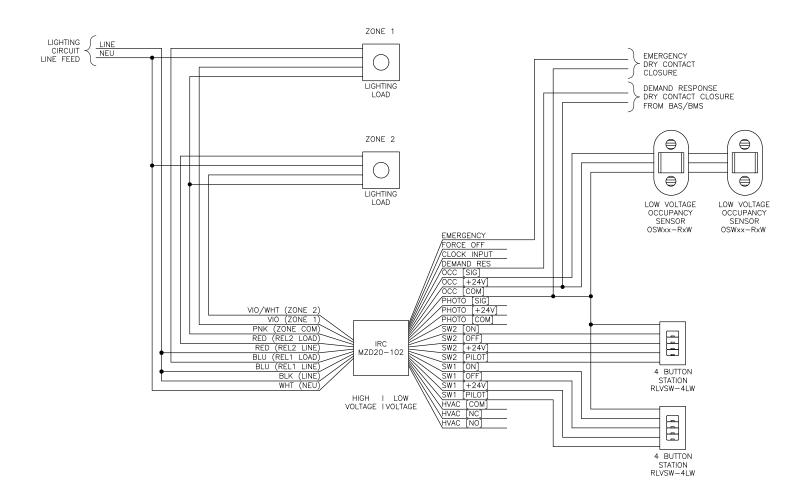
## **TITLE 24 CLASSROOM, GREENMAX**





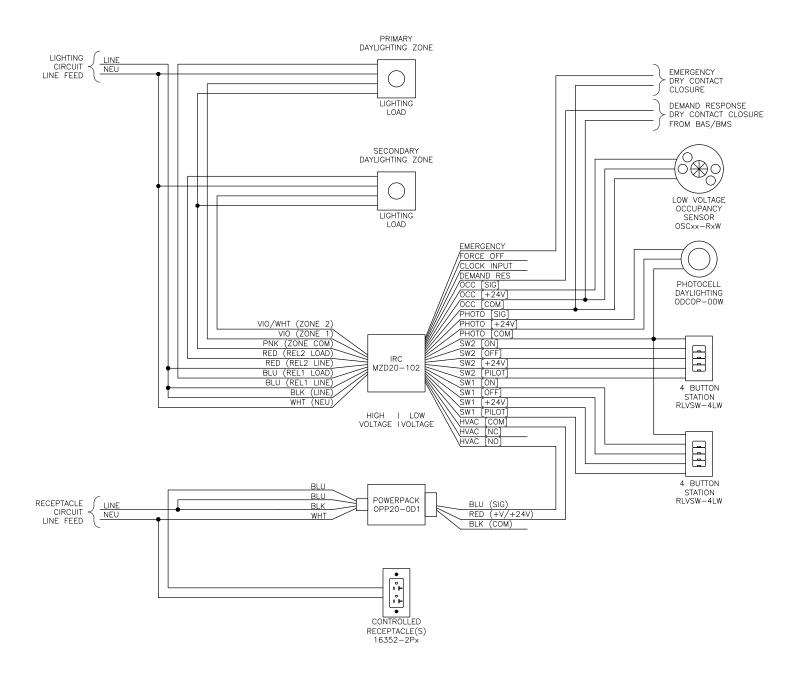
#### **TITLE 24 STAIRWELL, IRC**





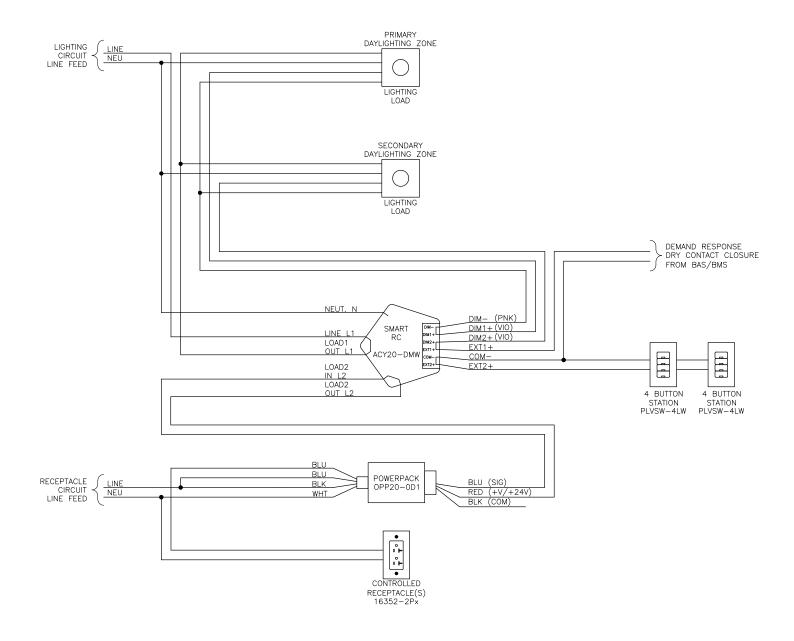
#### **TITLE 24 COMMON AREA, IRC**





## **TITLE 24 COMMON AREA, SMART ROOM CONTROLLER (SRC)**





## TITLE 24 COMMON AREA, GREENMAX DRC WIRELESS WITH INTELLECT-ENABLED FIXTURES AND WIRELESS DEVICES











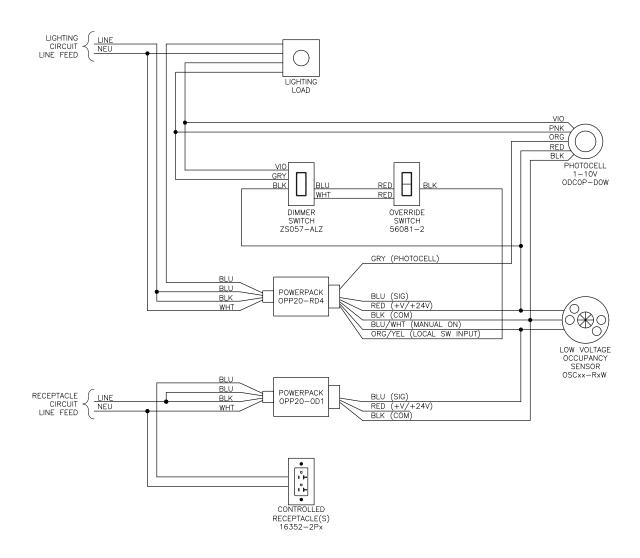


#### NOTES:

 ALL DEVICES REQUIRE CONSTANT INPUT POWER. REFER TO PRODUCT LITERATURE (DATA SHEETS, INSTALLATION MANUALS, ETC) FOR MORE INFORMATION.

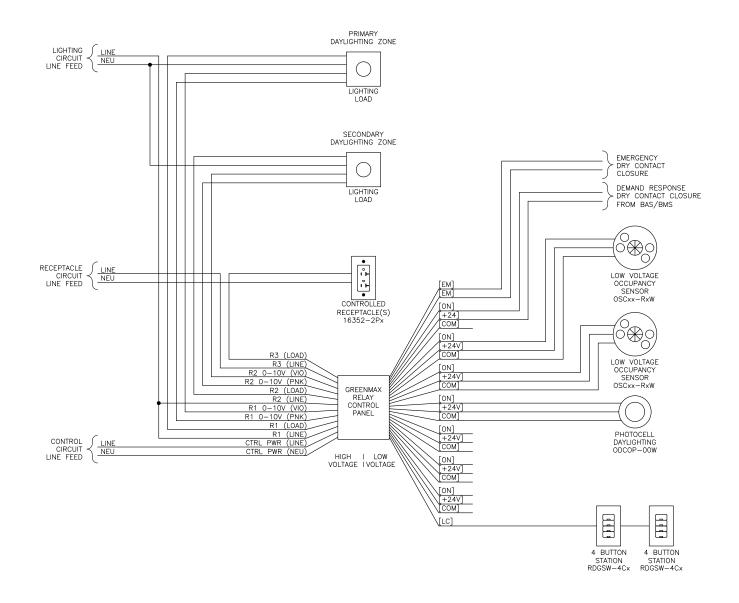
## **TITLE 24 COMMON AREA, 0-10V PHOTOCELL**





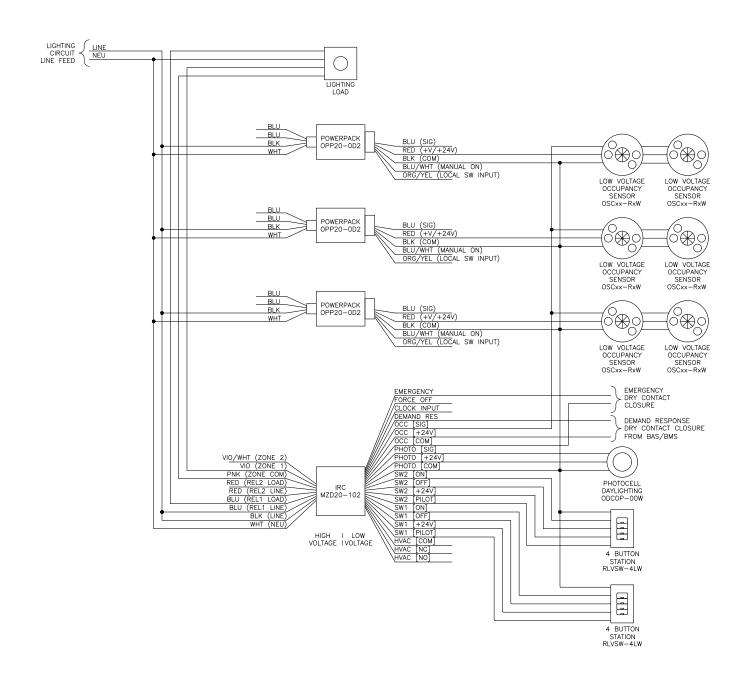
## **TITLE 24 COMMON AREA, GREENMAX**





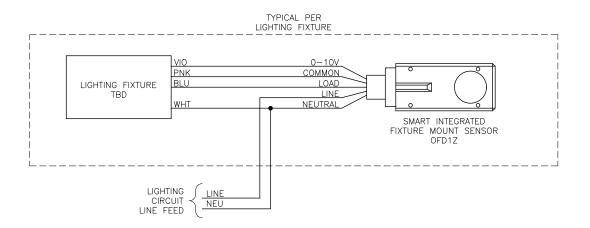
#### **TITLE 24 PARKING GARAGE, IRC**





## TITLE 24 PARKING GARAGE, SMART INTEGRATED FIXTURE MOUNT SENSOR



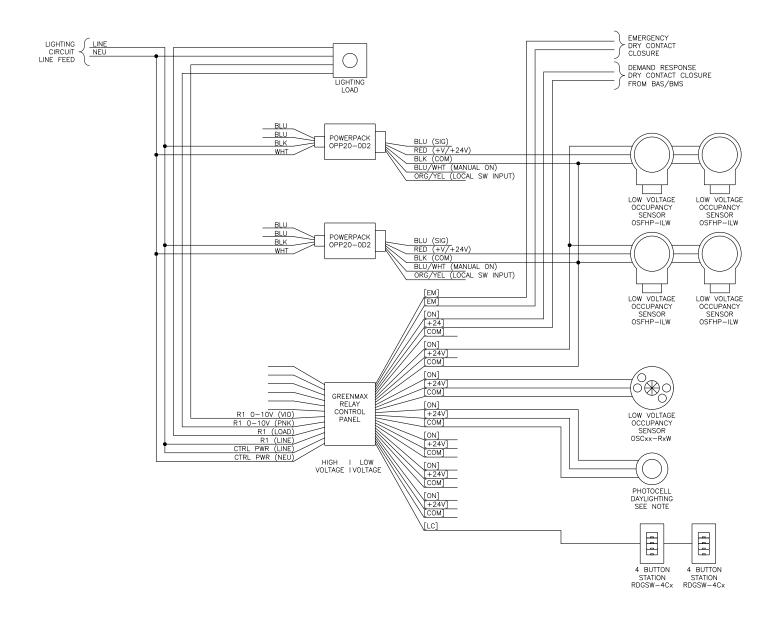


#### NOTES:

- 1. REFER TO PRODUCT LABELS AND INSTALL SHEETS FOR ADDITIONAL INSTALLATION DETAILS.
- 2. INDIVIDUALLY CAP OFF UNUSED CONDUCTORS.
- 3. DIAGRAM ASSUMES LIGHTING LOAD IS WITHIN DEVICE SPECIFICATIONS.
- 4. INSTALLING CONTRACTOR TO PROVIDE ENVIRONMENTALLY RATED ENCLOSURES FOR EQUIPMENT AND TERMINATIONS PER APPLICABLE CODES AND BEST PRACTICES.

## **TITLE 24 PARKING GARAGE, GREENMAX**



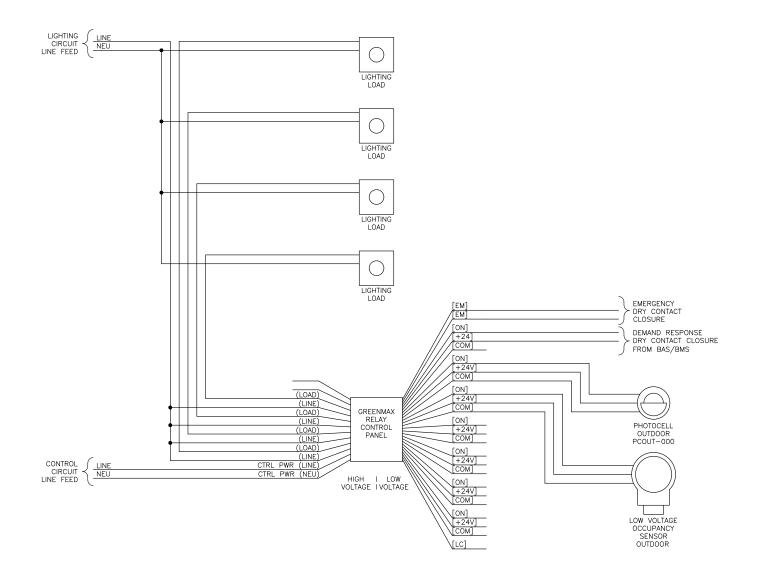


#### NOTES:

- 1. PHOTOCELL: ODCOP-00W, PCIND, PCATR, PCOUT, PCSKY.
- 2. 0-10V PINK WIRE MAY BE GRAY.

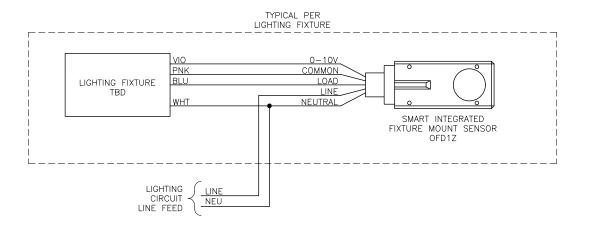
## TITLE 24 SITE LIGHTING, GREENMAX





## TITLE 24 SITE LIGHTING, SMART INTEGRATED FIXTURE MOUNT SENSOR



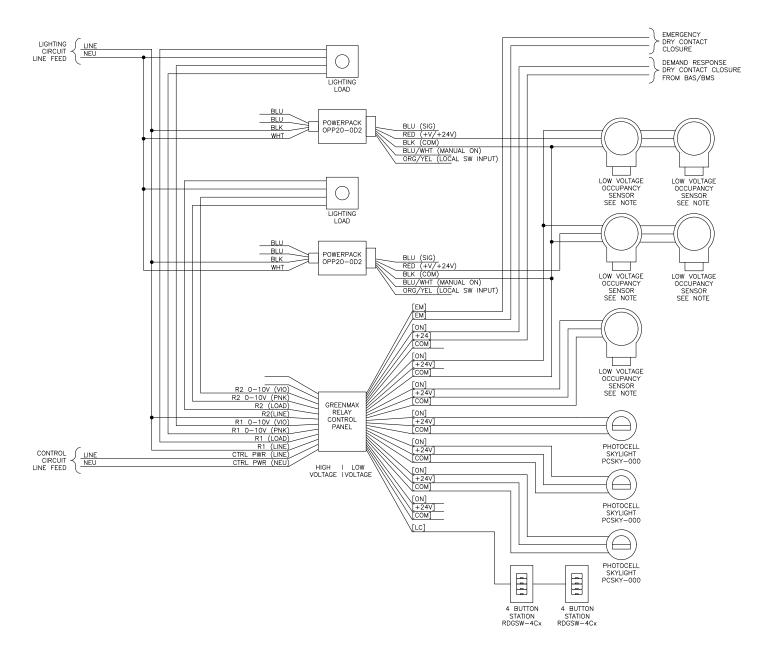


#### NOTES:

- REFER TO PRODUCT LABELS AND INSTALL SHEETS FOR ADDITIONAL INSTALLATION DETAILS.
- 2. INDIVIDUALLY CAP OFF UNUSED CONDUCTORS.
- 3. DIAGRAM ASSUMES LIGHTING LOAD IS WITHIN DEVICE SPECIFICATIONS.
- 4. INSTALLING CONTRACTOR TO PROVIDE ENVIRONMENTALLY RATED ENCLOSURES FOR EQUIPMENT AND TERMINATIONS PER APPLICABLE CODES AND BEST PRACTICES.

## **TITLE 24 WAREHOUSE, GREENMAX**



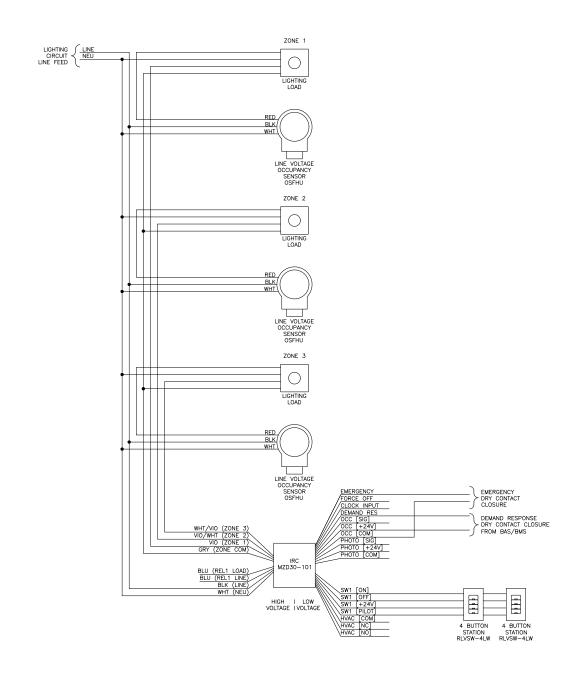


#### NOTES:

- OCCUPANCY SENSORS: OSWHB FOR ROW CONTROL, OR OSFHP-ILW FOR FIXTURE CONTROL.
- 2. 0-10V PINK WIRE MAY BE GRAY.

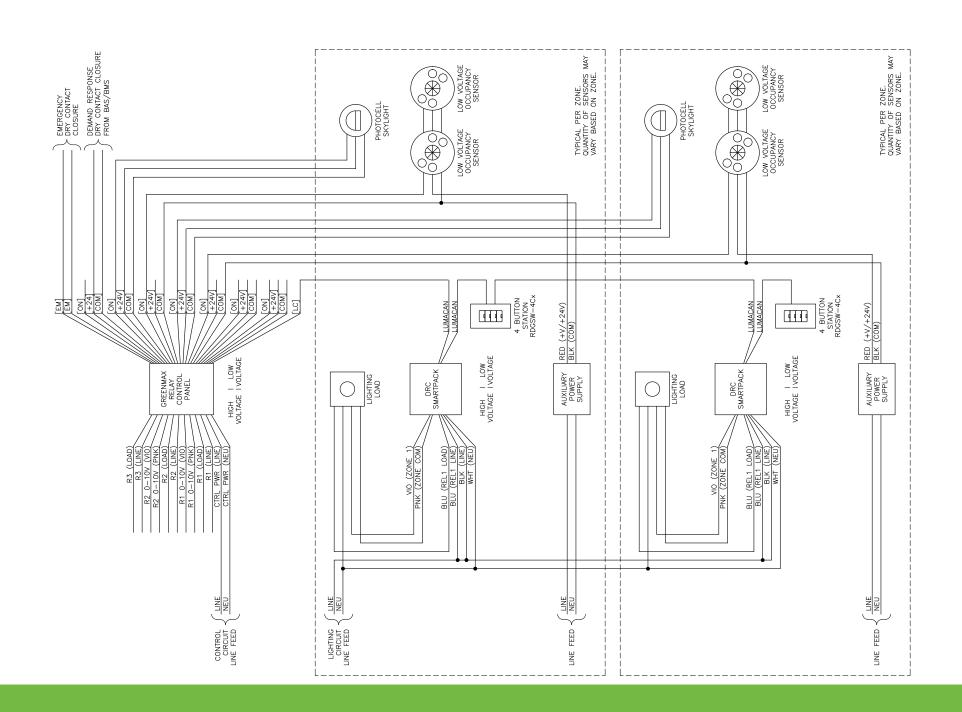
## **TITLE 24 WAREHOUSE, IRC**





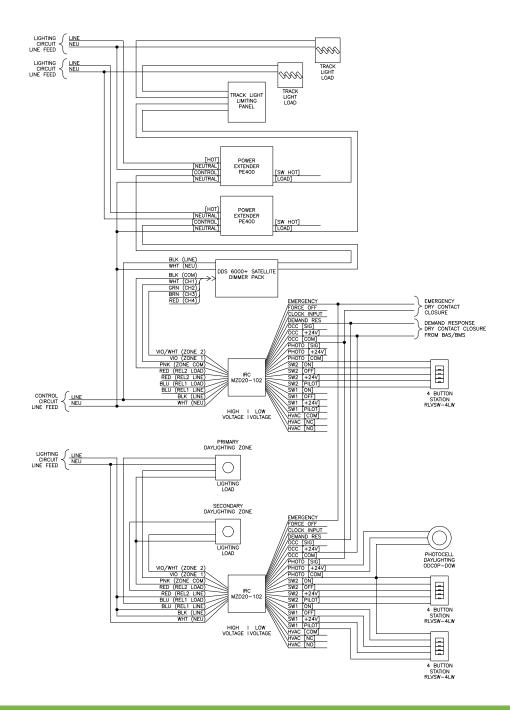
## TITLE 24 WAREHOUSE, OSF20-ILW/OSFHP-ILW





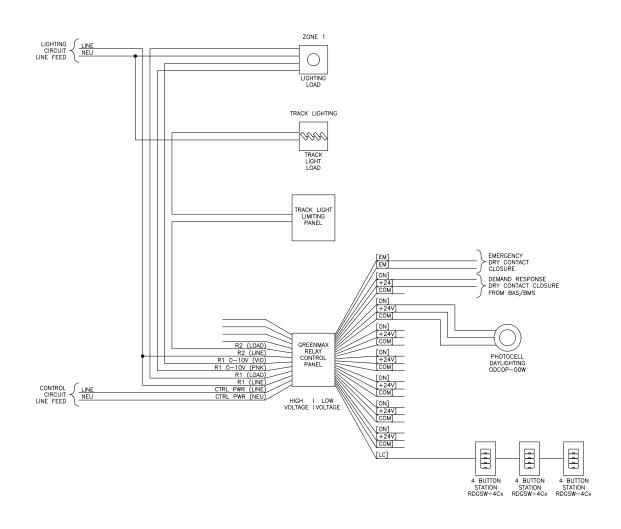
#### **TITLE 24 RETAIL SPACE, IRC**





## **TITLE 24 RETAIL SPACE, GREENMAX**







#### **Leviton Manufacturing Co., Inc. Lighting & Controls**

10385 SW Avery Street, Tualatin, OR 97062 **tel** 800-736-6682 **tech line** (6:00AM-4:00PM PT Mon-Fri) 800-959-6004

#### **Leviton Manufacturing Co., Inc. Global Headquarters**

201 North Service Road, Melville, NY 11747-3138 **tel** 800-323-8920 **tech line** (8:00AM-10:00PM ET Mon-Fri, 9:00AM-7:00PM ET Sat, 9:00AM-5:00PM ET Sun) 800-824-3005

#### Visit our Website at: www.leviton.com/title24